

12,797 sq. ft. of Industrial Space For Lease 1980 New Hwy, Farmingdale



Specifications:

Building Size:	50,000 sq. ft.
Lot Size:	1.20 Acres
Office Space:	15%
Ceiling Height:	19.0'
Loading:	1 Dock(s), 1 Drive-in(s)
Power:	400 amps
A/C:	Offices Only
Parking:	Ample
Sewers:	Yes

Pricing and Timing: Occupancy: 6/1/2025 Lease Price: \$18.00/sq. ft.

Modified gross

Suite A • 12,797 sf industrial space in modern building • Easy loading for 53' trailers • 2,000 sf of refrig/freezer space • Top location near the LIE exit 49 and rte110

For more information please contact: Schacker Realty 631-293-3700 info@schackerrealty.com


All information is subject to errors, omissions, modification, and withdrawal. Measurements may be estimates and information shown should not be relied upon without independent verification. This advertisement does not suggest that the broker has a listing or has done a transaction in this property or properties.



For more information please contact: Schacker Realty 631-293-3700 info@schackerrealty.com

All information is subject to errors, omissions, modification, and withdrawal. Measurements may be estimates and information shown should not be relied upon without independent verification. This advertisement does not suggest that the broker has a listing or has done a transaction in this property or properties.


1980 New Hwy, Farmingdale




SCHACKER REALTY











For more information please contact: Schacker Realty 631-293-3700 info@schackerrealty.com

All information is subject to errors, omissions, modification, and withdrawal. Measurements may be estimates and information shown should not be relied upon without independent verification. This advertisement does not suggest that the broker has a listing or has done a transaction in this property or properties.