

30,000 sq. ft. of Industrial Space For Lease 1085 Old Country Rd, Westbury



Specifications:

Building Size:	112,
Lot Size:	7.11
Office Space:	BTS
Ceiling Height:	36.0
Loading:	4 Do
Power:	4,00
A/C:	BTS
Sewers:	Yes

 112,000 sq. ft.

 112,000 sq. ft.

 7.11 Acres

 BTS 25%

 36.0' @ 30,000 sq. ft.

 4 Dock(s), 1 Drive-in(s)

 4,000 + 2,500 amps

 BTS


Pricing and Timing: Occupancy: Immediately Lease Price: Negotiable Taxes: \$306,993.00 (\$2.74/sq. ft.)

Suite B • Redeveloped 112,000sf high bay logistics facility • 2 additional contiguous acres can be made available • Excellent loading including 4 (8'x12') covered docks and 1 (12'x14') drive-in • 30,000/sf division may not be considered unless owner secures a tenant for a larger section of the building. • Easy access to LIE

For more information please contact: Schacker Realty 631-293-3700 info@schackerrealty.com

SCHACKER REALTY

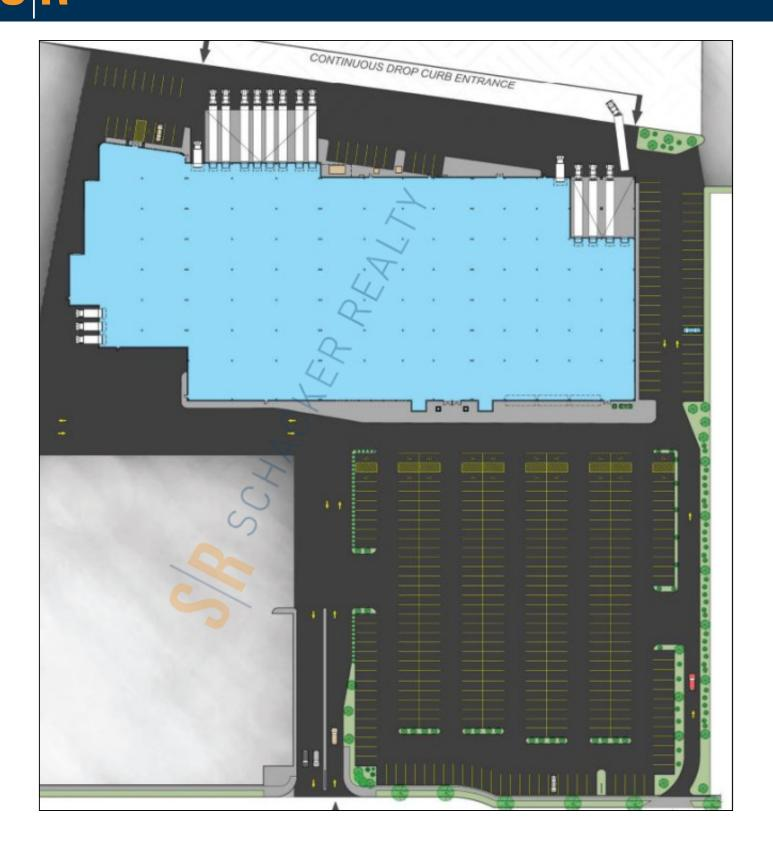
1085 Old Country Rd, Westbury



For more information please contact: Schacker Realty 631-293-3700 info@schackerrealty.com

1085 Old Country Rd, Westbury

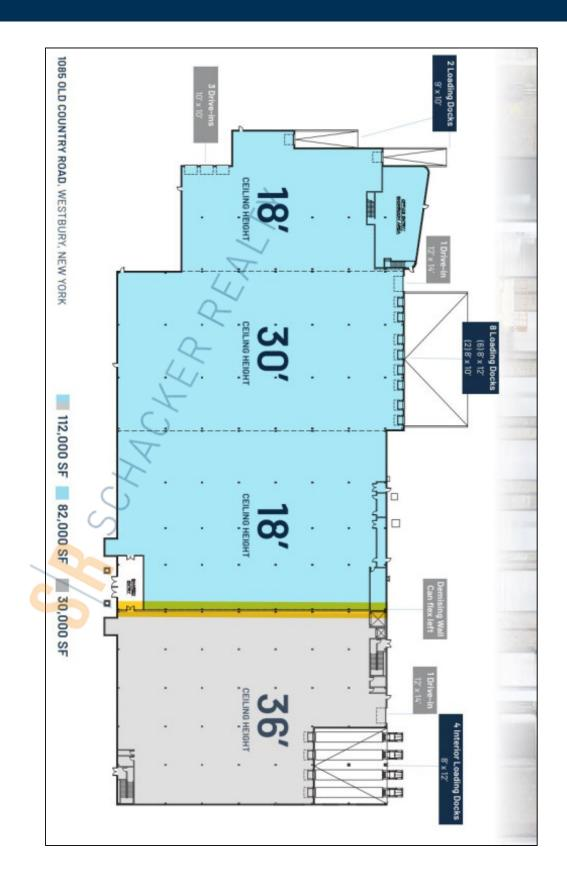
SCHACKER REALTY



For more information please contact: Schacker Realty 631-293-3700 info@schackerrealty.com

SCHACKER REALTY


1085 Old Country Rd, Westbury



For more information please contact: Schacker Realty 631-293-3700 info@schackerrealty.com

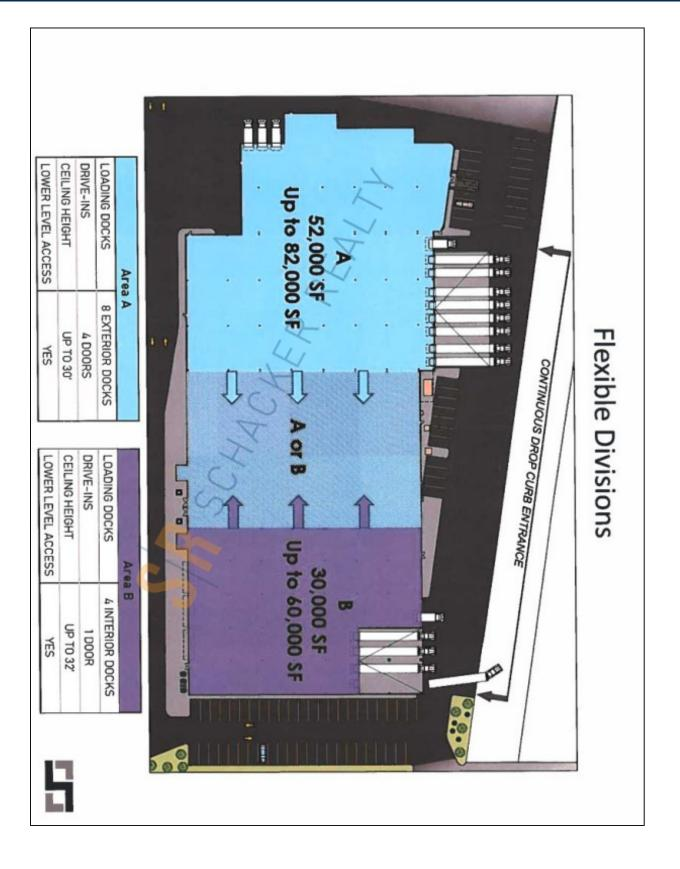
1085 Old Country Rd, Westbury

SCHACKER REALTY



For more information please contact: Schacker Realty 631-293-3700 info@schackerrealty.com

SCHACKER REALTY



For more information please contact: Schacker Realty 631-293-3700 info@schackerrealty.com